
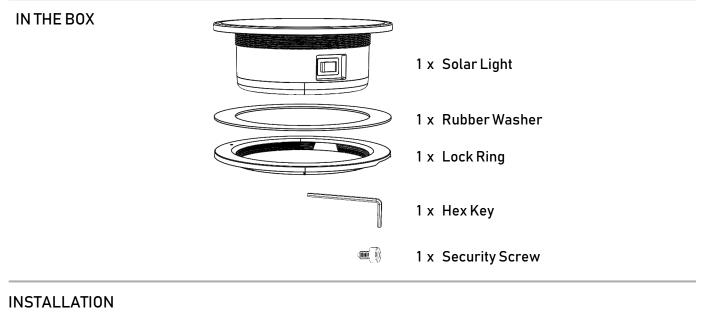
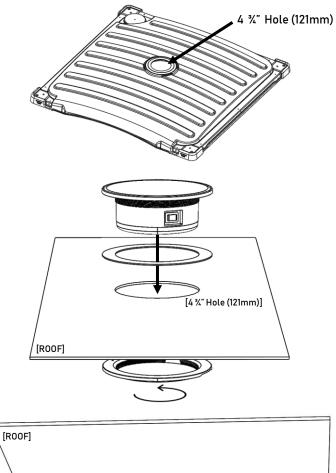
Portable Toilet SOLAR LIGHT

OPERATION AND INSTALLATION









1. Drill a **4 %" Hole (121mm)** into the roof of the portable toilet.

 Insert the Solar Light and Rubber Washer into the hole. Tighten the Solar Light with the Lock Ring on the underside.

3. Secure the **Lock Ring** with the **Screw** provided.